2021/2022

HEAT, LIFE AND ATMOSPHERE

A real fire is a beautiful and romantic source of heat which creates a warm, cosy atmosphere. There is nothing quite like settling down and watching the flames flickering in the stove as a comfortable warmth spreads throughout the room. A real wood burning stove is an integral part of a home, and provides a wonderful focal point for the entire family during the colder months of the year.







ATTENTION TO **Detail**

When the weather outside begins to chill, a stove naturally becomes the heart of the home. A centre focal point for all the family, it is essential to choose a brand you can trust. Westfire stands for high quality craftsmanship and impeccable attention to detail; leaving you safe in the knowledge that your stove will last for many years, performing to the highest levels of efficiency and environmental standards. When correctly used with well managed wood, your stove will be CO2-neutral making it a responsible option for a renewable energy source. For a functional and highly efficient stove with a focus on design, Westfire is the perfect choice.



CAREFULLY DESIGNED FOR WARMTH

Westfire designs stoves with great care and attention to detail. A wood burning stove must complement the home in which it is installed since it will outlast both the furniture and the décor. Westfire has therefore developed a future-proof design characterised by simplicity, timelessness and contemporary technology.

Using a wood burning stove to heat your home is a natural process which does not contribute to the greenhouse effect. Westfire's stoves make effective use of thermal energy and are very environmentally friendly.

A stove brings the family closer – all members, young and old, can work together to split logs, bring in firewood and feed the fire. And the whole family can enjoy the great indoor climate and the natural heat produced by a wood burning stove.













WESTFIRE 2021/2022 / WWW.WESTFIRE.DK

.06





WESTFIRE 2021/2022 / WWW.WESTFIRE.DK













QUALITY STOVES IN LINE WITH THE LATEST TECHNOLOGY

Westfire has developed a complete range of wood burning stoves, flue pipes, chimneys and accessories recognisable by their clean lines. All Westfire's products are manufactured in accordance with the finest traditions of craftsmanship. The stoves incorporate the latest combustion technology, which ensures economical and clean combustion. Westfire's stoves are available with top or back flue outlets, making them suitable for new and older buildings alike.









.018



BEAUTIFUL SOLUTIONS THAT WORK

Westfire is a tried-and-tested concept, with attention paid to every detail. We have many years' experience in the development of exciting and functional solutions for the home. We offer both hearth plates and chimneys to complement our range of stunning wood burning stoves, making it easy to create a stylish and exclusive look in your home.

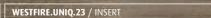


ECONOMIC ADVANTAGES

Using wood to heat your home can yield huge savings, and it is often possible to recoup the investment in a new wood burning stove over a very short period of time. It is important to choose the right size of stove, and to position it correctly within the house, in order to obtain the greatest possible benefit from the heat which is emitted. Westfire has developed many different types of wood burning stoves, all available in different sizes with a range of options. Which, of course, means that you will get the most advantageous solution, whatever your requirements.







5,3 kW 🗸







Uniq 32 - is a 800 mm wide body, it is available in steel or glass front variants which can be installed with wide 4 sided or narrow 4 sided frame options. All models have direct air options.



STUNNING **DESIGN** AND A COMFORTABLE CLIMATE

Westfire manufactures a range of highly functional wood burning stoves that meet the most stringent requirements for environmentally friendly combustion. Convection stoves heat the air and spread it evenly throughout the room. At Westfire, you can choose the stove that best matches your requirements. Whatever your choice of Westfire stove, you are guaranteed an efficient and economical source of heat.

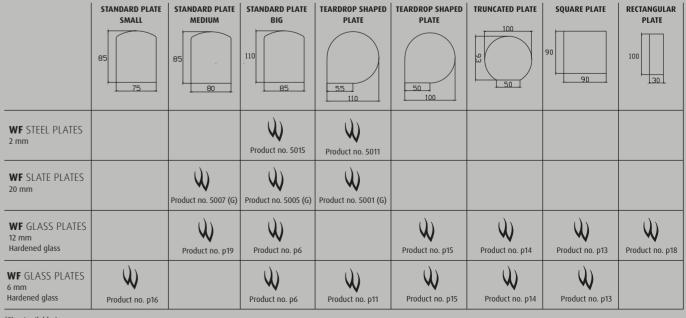


.024





WESTFIRE HEARTH PLATES



(G) = Available in grey

TECHNICAL DATA

\diamond	TESTED OUTPUT	RECOMMENDED AREA	LOADING DOOR (LOG LENGTH)	Œ		STING EN D	EFRA	DISTANCE COMBUSTIBLE REAR	DISTANCE COMBUSTIBLE SIDES	ENERGY
WESTFIRE.UNIQ.15	5,0 kW	30-100 m ²	30 cm	0	0	0	0	15 cm	35 cm	A
WESTFIRE.UNIQ.21	5,0 kW	30-100 m ²	30 cm	0	0	0	0	17,5 cm	30 cm	A
WESTFIRE.UNIQ.23 STANDARD LEGS 100 MM WESTFIRE.UNIQ.23 PEDESTAL 1 WESTFIRE.UNIQ.23 PEDESTAL 2 WESTFIRE.UNIQ.23 PEDESTAL 5 / BLOCK BASE WESTFIRE.UNIQ.23 INSERT 4-SIDED WESTFIRE.UNIQ.23 INSERT 3-SIDED	5,3 kW	40-110 m ²	40 cm	0	0	0	0	20 cm	35 cm/ 45 cm SG	A
WESTFIRE.UNIQ.26 WESTFIRE.UNIQ.26 COMPACT	5,0 kW	30-100 m ²	30 cm	0	0	0	0	15 cm	35 cm	A
WESTFIRE.UNIQ.32 INSERT (NARROW FRAME) WESTFIRE.UNIQ.32 INSERT (WIDE FRAME)	7,0 kW	50-150 m²	65 cm	0	0	0	0	30 cm	20 cm	A
WESTFIRE.UNIQ.35 50 MM BLOCK WESTFIRE.UNIQ.35 INSERT, 4-SIDED WESTFIRE.UNIQ.35 INSERT, 3-SIDED	4,6 kW	30-100 m ²	29 cm	0		0	0	20 cm	20 cm	A
WESTFIRE.UNIQ.36 WESTFIRE.UNIQ.36 WALL-MOUNTED WESTFIRE.UNIQ.36 PEDESTAL 1 WESTFIRE.UNIQ.36 COMPACT	7,2 kW	50-150 m ²	35 cm	0	0	0	0	17,5 cm	45 cm	A
WESTFIRE.UNIQ.37 WESTFIRE.UNIQ.37 WALL-MOUNTED WESTFIRE.UNIQ.37 LARGE WESTFIRE.UNIQ.37 PEDESTAL 1 WESTFIRE.UNIQ.37 COMPACT	7,2 kW	50-150 m ²	35 cm	0	0	0	0	10 cm	60 cm	A
WESTFIRE.UNIQ.44 (FORMERLY UNIQ 17) WESTFIRE.UNIQ.45 (FORMERLY UNIQ 18) WESTFIRE.UNIQ.46 (FORMERLY UNIQ 18 LOGDOOR)	5,0 kW	30-100 m ²	32 cm	•	•	0	0	10 cm	30 cm	A

lue Outlet: Top and Rear flue outlet suitable for 125 mm single wall pipe with internal placement. Iue Collar is also suitable for 150 mm ID Flue pipe with external placement where regulations allow.

-		
	ЕПЕРСИЯ - ЕУЕРУИ	
Westf	IRE	UNIQ.36 / UNIQ.37
A++		
A ⁺ A		A
В		

G

2015/1186

\$\$\$\$

0

ENERGIA · EHEPTUR · ENEPTEIA · ENERGIJA · ENERGY · ENERGIE · ENERGI

7,2

kW



odesign is the European-wide program to lower emissions. It is due to come o force in 2022. Westfire stoves have created new stoves that will meet the wer emission limits set out in the new standard now, so you can be comfortable at your new stove is one of the cleanest burning in the market today.

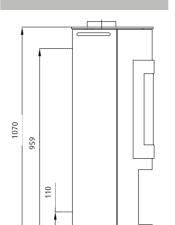


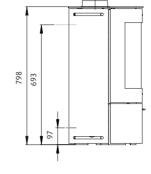
Westfire combustion chambers are very efficient and designed to burn cleanly. Stoves displaying the tick off logo are approved for burning wood in a smoke control area, special note should be taken to the manufacturer's instructions on burning stoves in a smoke control zone. Wood burnt should be split and dry and have a maisture content of 15% or below and be free of chemical treatments

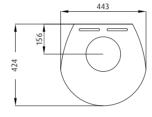
When purchasing a Westfire stove please request a DEFRA approved model to ensure you receive an approved stove.

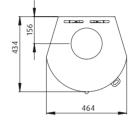


WESTFIRE.UNIQ.15 WEIGHT: 110 KG WESTFIRE.UNIQ.21 WEIGHT: 81 KG





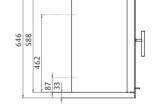


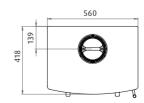


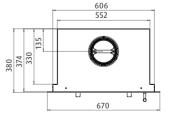
WESTFIRE.UNIQ.23 / PEDESTAL 5 FLAT / CURVED DOOR WEIGHT: 92 KG

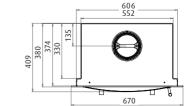
WESTFIRE.UNIQ.23 INSERT 4-SIDED FRAME FLAT / CURVED DOOR WEIGHT- 92 KG





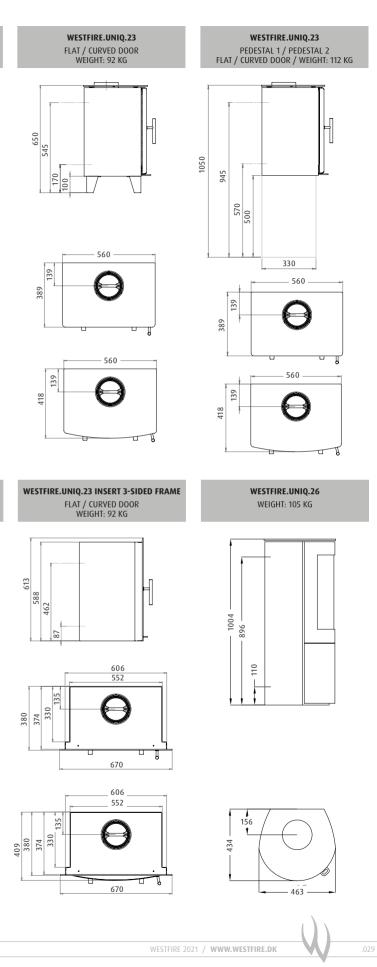




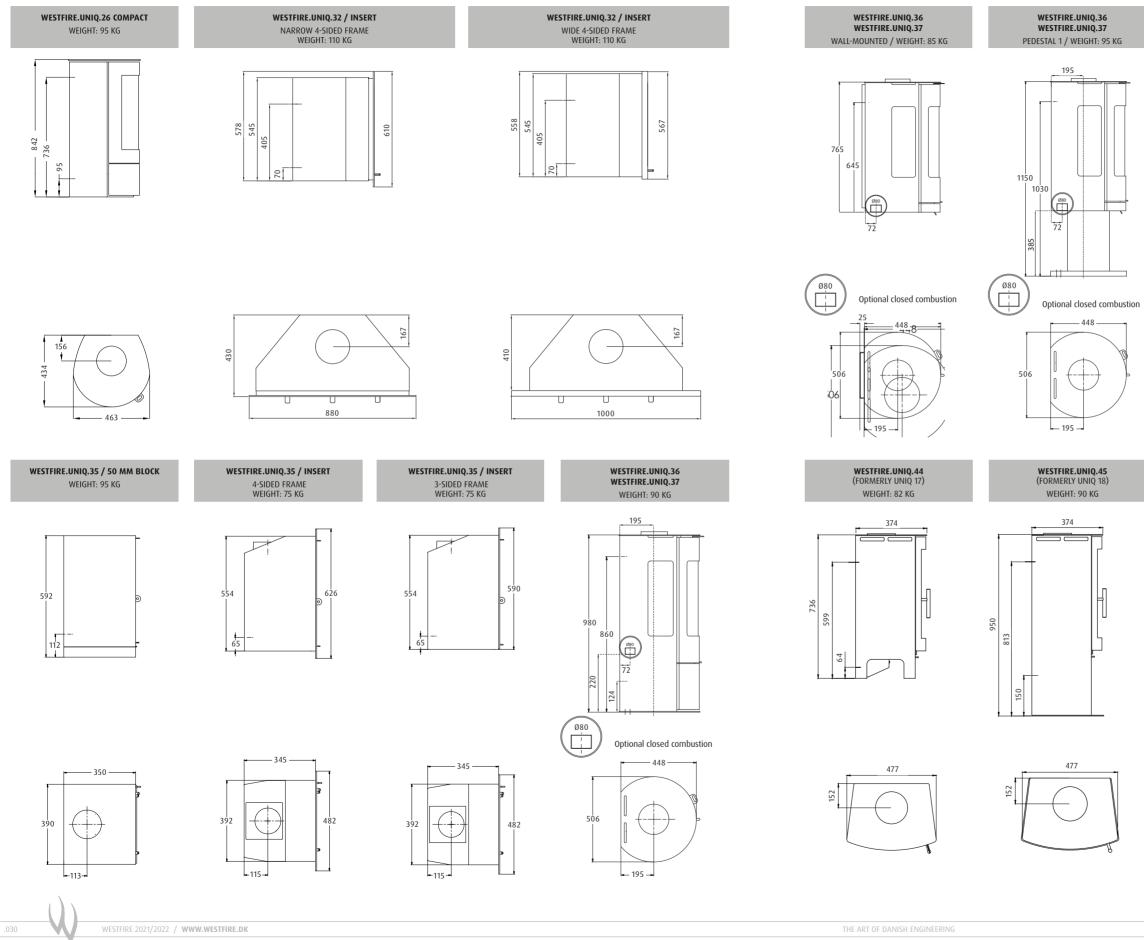


THE ART OF DANISH ENGINEERING

WEIGHT: 81



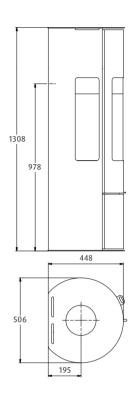
MODELS

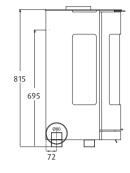


WESTFIRE.UNIQ.37 / LARGE WEIGHT: 110 KG

WESTFIRE.UNIQ.36 WESTFIRE.UNIQ.37

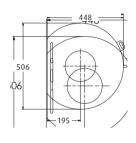
COMPACT / WEIGHT: 85 KG



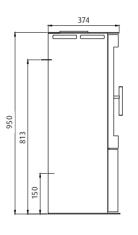


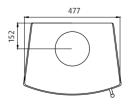


Optional closed combustion



WESTFIRE.UNIQ.46 (FORMERLY UNIQ 18 WITH LOGDOOR) WEIGHT: 90 KG





1



QUALITY You can feel

All wood burning stoves from Westfire carry the CE mark. A CE/EN approval means that the stoves have been tested and approved by the Danish Technological Institute in accordance with EN 13240. The CE mark is your guarantee that the stove meets a number of stringent requirements as regards safety, the environment and fuel economy. Westfire stoves are characterised by a number of technical advantages that ensure their long durability, high heating efficiency and reliant operation.

Fuel types

Westfire stoves are accredited for burning wood and CE marked for this purpose. Although the appliances will burn other fuels Westfire do not recommend the use such fuels in our appliances.





Approved for a se in Sensite Control Areas

TEL. +45 7522 5352 / E-MAIL: INFO@WESTFIRE.DK / WWW.WESTFIRE.DK

